ZOPPEN ALOGE





A Mastery of Design

24 Townhomes & Courtyard Homes

FORMWERKS





**Distinctive. Sophisticated. Timeless.** Each word aptly defines Toppen Ridge, a design-driven collection of townhomes and garden homes in North Vancouver's historic Moodyville neighbourhood. Masterfully designed by Formwerks Architectural, the two- and three-bedroom homes are influenced by Scandinavian design and functionality, crafted with the same attention to detail as a Formwerks custom-designed home. Paired with the industrial history of the community, homes are distinct in style yet timeless in design.

While surrounded by the beauty of the North Shore forests, parks and mountains, homes are a short walk from the urban amenities and culture of Lonsdale Avenue, Park & Tilford, and even downtown Vancouver. Masterful in design and exemplary in location, living is heightened here.

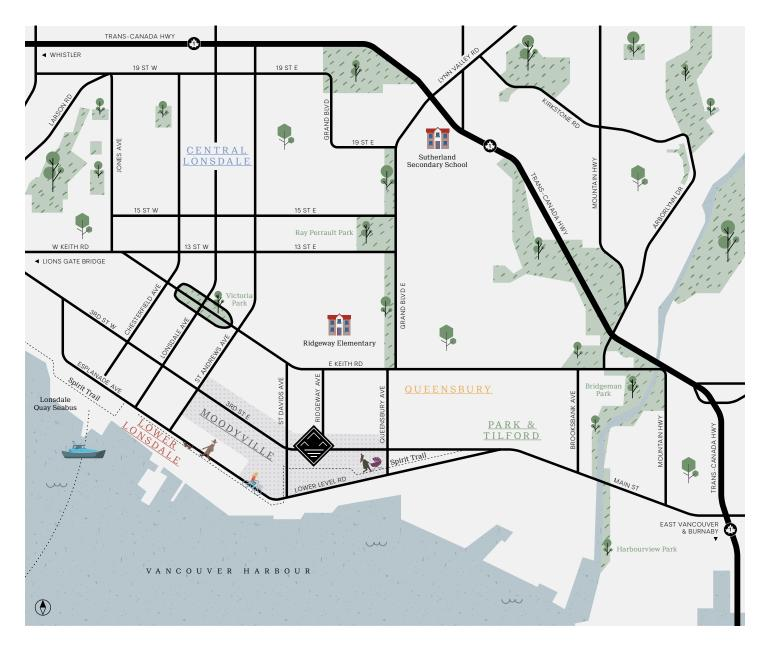


# North Vancouver's Heart



A residential neighbourhood revitalized. Moodyville has a storied industrial past, attracting the North Shore's original residents. Toppen Ridge is positioned in a neighbourhood undergoing rapid transformation – only minutes from the urban and cultural allure of Lonsdale Avenue and surrounded by the lush and rugged landscapes of mountains, forests, water, and parks.





#### CENTRAL LONSDALE

- City Market by Loblaws
- Whole Foods Market
- Persia Foods Produce Market
- London Drugs
- Puccini's Deli
- JJ Bean
- Rosemary Rocksalt
- Parlour Ice Cream
- Club16 Trevor Linden Fitness North Vancouver
- Harry Gerome Community Recreation Centre
- RBC Royal Bank

#### LOWER LONSDALE

- · Lonsdale Quay Market
- Mo's General Store
- · Shipyards Night Market
- Pier 7 Restaurant + Bar
- Tap & Barrel
- The District Brasserie
- Gusto Di Quattro
- Burgoo Bistro
- Fishworks Restaurant
- Beere Brewing Company
- Joey Restaurant

- Buddha-Full Café
- Glory Juice Co.
- Il Castello Pizzeria
- Browns Socialhouse
- · Finch & Barley
- Coconama Chocolate
- Cineplex Cinemas
- Moksha Yoga
- Salted Cycle
- Lagree West

#### QUEENSBURY

- Queensbury Market
- Sprout Organic Market
- The British Butcher Shoppe
- S'wich Café
- BLVD Bistro

#### PARK & TILFORD

- Save-On-Foods
- Rona
- MEC North Vancouver
- PetSmart
- Bridge Brewing Company



# Set Apart From The Rest




- **01.** Peaked roofs mimic surrounding mountains
- 02. Stylish industrial gooseneck lighting
- **03.** Entrances appointed with metal awnings
- 04. Oversized windows welcome natural light
- **05.** Functional Dutch doors distinct in colour
- **06.** Private balconies off master suites

Toppen Ridge was inspired by the unpretentious form and innate functionality of Scandinavian design. The industrial heritage of Moodyville is paired with the authentic character and style of Toppen Ridge, carefully considered to respect the roots of the neighbourhood. Unique architectural details set a tone that is both intentional and enduring.



# Precise Interior Craftsmanship



A level of refinement not often achieved. Homes designed for living boast an open-concept main floor seamlessly connecting dining, kitchen and living spaces. Inviting interiors are created with over-height 9' ceilings in most homes, over 10' ceilings in some homes, and thoughtfully-placed windows allowing natural light to flow throughout.



# Artistically-Crafted Kitchens









Purpose interacts with style. At the centre of the home, kitchens are more than a visual focal point – they are the heartbeat of the household. From matte black hardware, to contrasting cabinets, to wood-finish and steel accents, attention is placed on distinguished details.



## A Serene Bathroom Haven



The beauty of the unexpected. The elevated living experience continues in bathrooms, where marbled Carrara finish hexagon tiles blanket the floor and sleek vanities offer elegant storage. Inspired by the simplicity and clean-lines of Scandinavian design, ensuites feature striking polished quartz countertops, subway tile placed in a subtly unique pattern, an expansive frameless glass shower and distinct chrome faucets. An appreciation for design translates into a space that beckons complete relaxation.





- **01.** Over 10' main floor ceiling height in B Plans, 9' in all other homes
- **02.** Oversized windows are distinct in style and invite the outdoors in
- **03.** Quartz countertops, with a Pietra marble slab backsplash (available as upgrade), offer plenty of available elegant workspace
- 04. Matte black hardware throughout

- **05.** White upper cabinets beautifully contrast warm wood-finish lower cabinets
- **06.** Individually patterned hexagon tile flooring in bathrooms
- **07.** Seamless glass shower with invigorating rain-shower feature
- 08. Custom double vanity in ensuite
- 09. 9'5" ceiling height on 3rd level

- **10.** Generous walk-in closet and smart organization system
- **11.** Flexible master bedroom nook offers versatility
- **12.** Practical storage solutions throughout the home
- **13.** Dedicated laundry area offers efficient workspace



# Homes & Floorplans

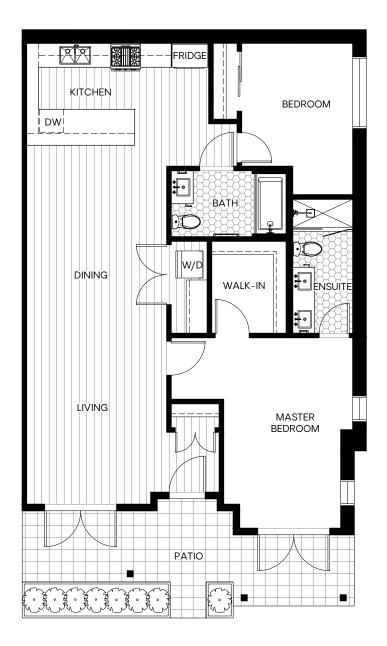


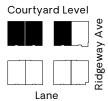
**Bringing space to life is an art form.** The living experience at Toppen Ridge is defined by smart, open floorplans, seamless functionality, and meticulous attention to detail. These dynamic homes offer flexible living with options for live-work space and legal suites.



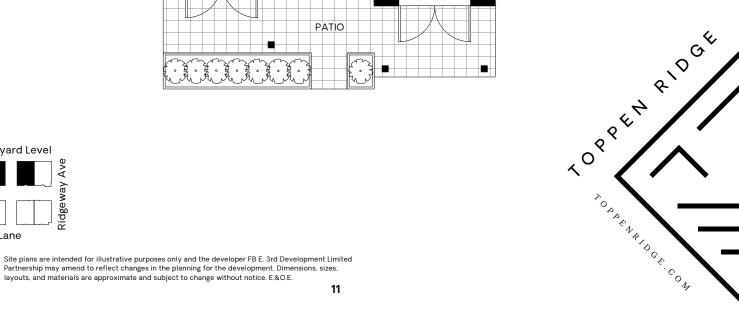
Two Bed + Two Bath Living: 1164 Sq Ft / Exterior: 172 Sq Ft









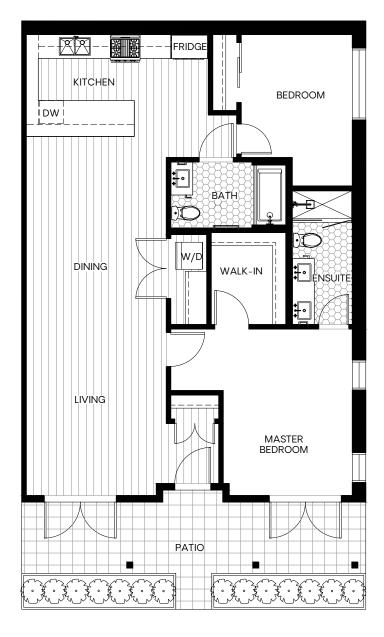


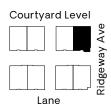




## Plan A1

Two Bed + Two Bath Living: 1179 Sq Ft / Exterior: 172 Sq Ft





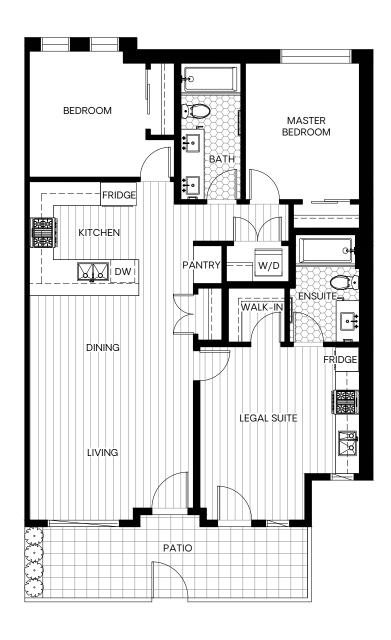


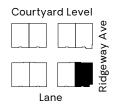


## Plan A2

Two Bed + Two Bath Living: 1137 Sq Ft / Exterior: 140 Sq Ft

Lock-off Suite: 303 Sq Ft



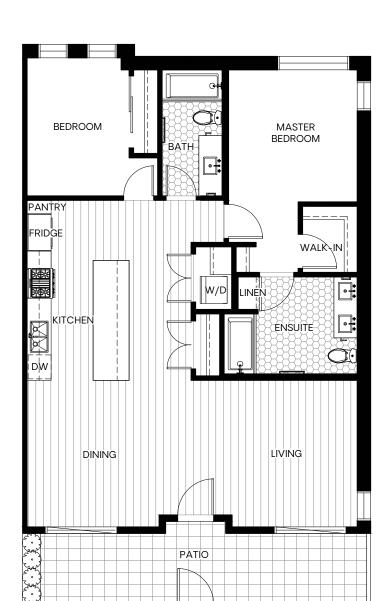


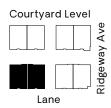




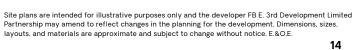
## Plan A3


Two Bed + Two Bath Living: 1157 Sq Ft / Exterior: 170 Sq Ft











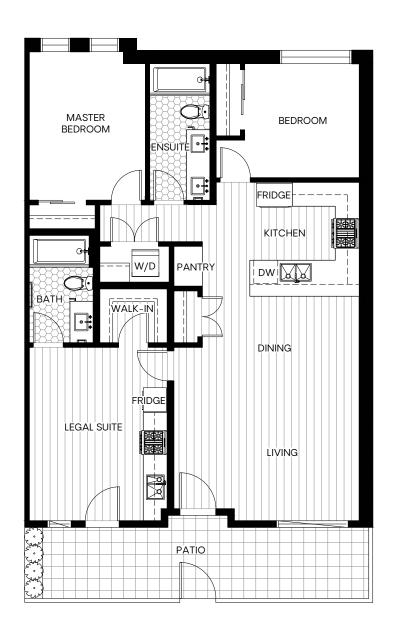
## Plan A4

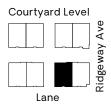
40PPEN RIDGE

TOPPENAIDGE.COM

Two Bed + Two Bath Living: 1157 Sq Ft / Exterior: 170 Sq Ft

Lock-off Suite: 280 Sq Ft





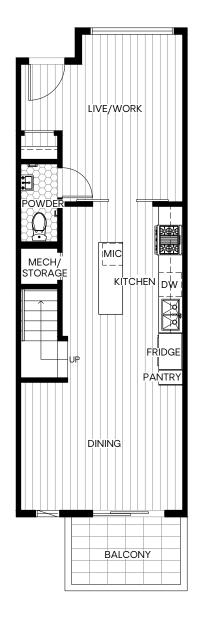


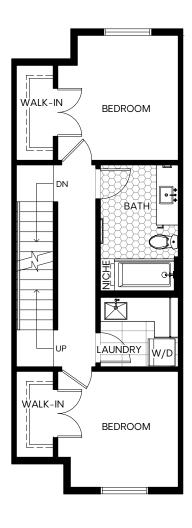


## Plan B

Three Bed + 2.5 Bath Living: 1503 Sq Ft / Exterior: 143 Sq Ft







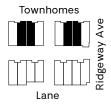


**SECOND** 

**THIRD** 

TO PENALD CE. COM

MAIN





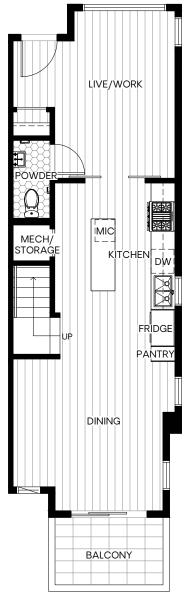


## Plan B1E

Three Bed + 2.5 Bath

Living: 1575 Sq Ft / Exterior: 143 Sq Ft





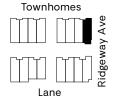




**THIRD** 

TO PENALD CE. COM

MAIN

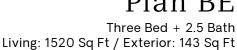


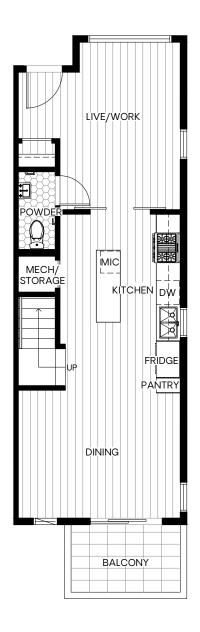


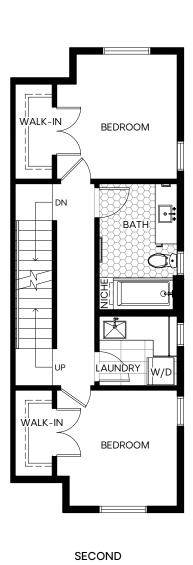


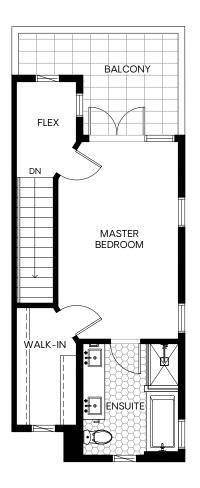
## Plan BE

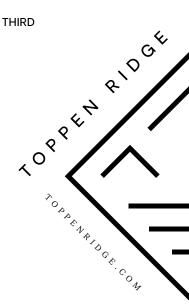
Three Bed + 2.5 Bath



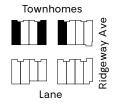








MAIN



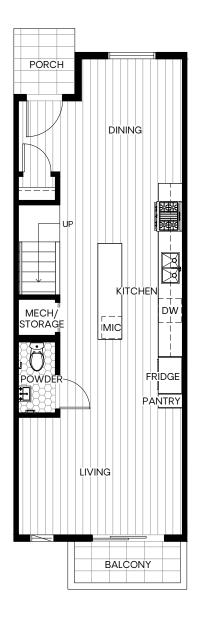


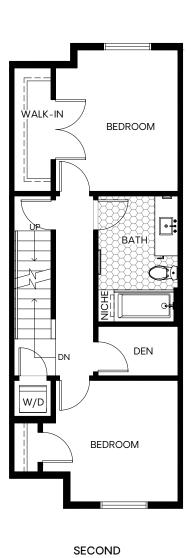


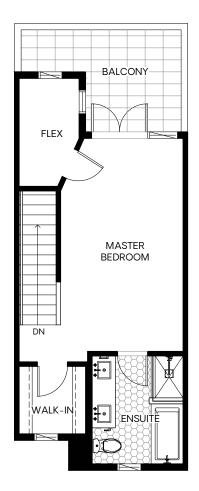


Three Bed + 2.5 Bath Living: 1529 Sq Ft / Exterior: 130 Sq Ft










MAIN









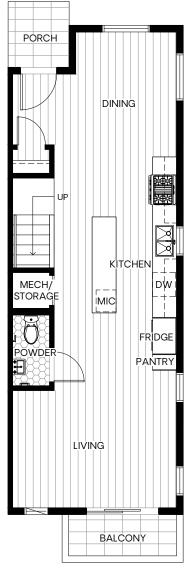


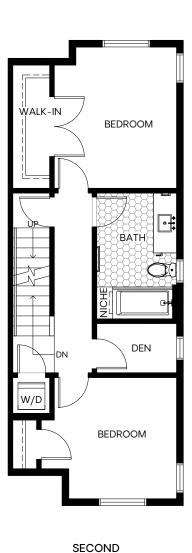
## Plan CE

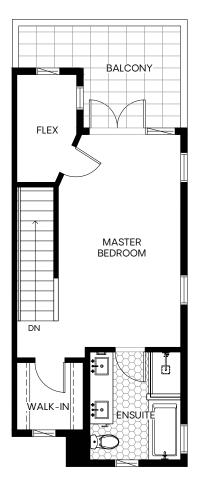
Three Bed + 2.5 Bath

Living: 1544 Sq Ft / Exterior: 130 Sq Ft

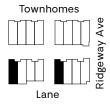






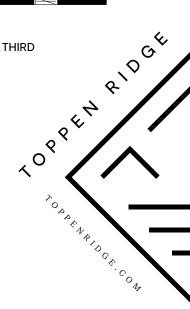


MAIN





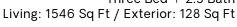


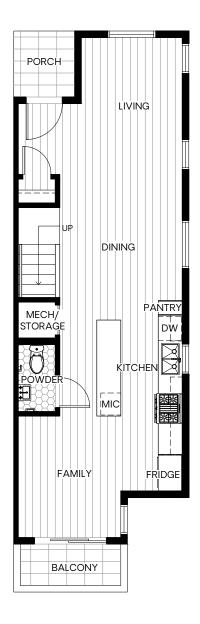


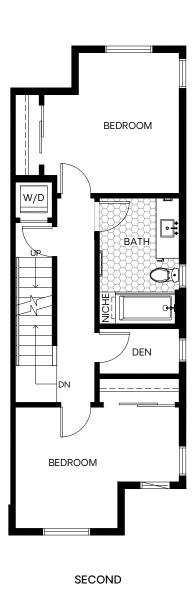


## Plan C1E

Three Bed + 2.5 Bath









**THIRD** 

TO PENALD CE. COM

MAIN



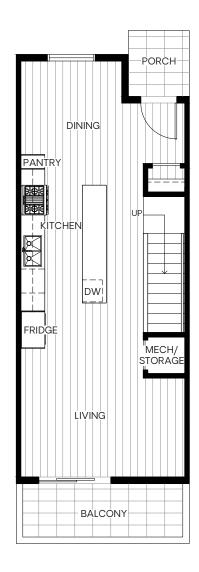


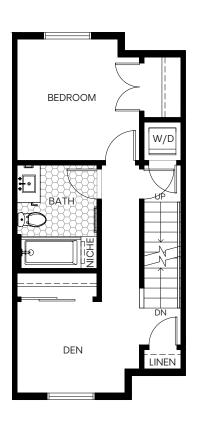


## Plan C2

Two Bed + 2.5 Bath + Den Living: 1225 Sq Ft / Exterior: 161 Sq Ft





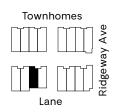




SECOND


THIRD

MAIN







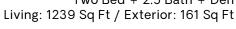


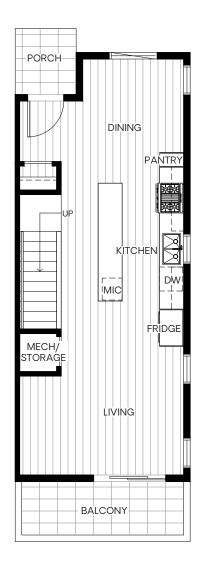


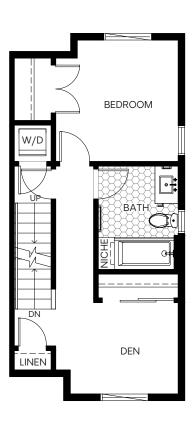


## Plan C2E

Two Bed + 2.5 Bath + Den





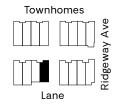




SECOND

**THIRD** 

MAIN









## Features

#### A MASTERY OF DESIGN

- Presented by Formwerks Boutique Properties, Toppen Ridge is a collection of 24 two- and three-bedroom townhomes and courtyard garden level residences designed in-house by Formwerks Architectural
- Gracing North Vancouver's flourishing Moodyville neighbourhood, modern yet timeless architectural style is set apart by a philosophy driven by design
- Exterior details feature peaked roofs, entrances appointed with metal awnings, industrial gooseneck lighting, and oversized divided light windows
- Outdoor spaces include private master bedroom balconies (townhomes) and large patios backing onto a lush courtyard (select homes)
- Live/work or legal suite options offer lifestyle flexibility (select homes)

## INTERIORS WITH AN IDENTITY

- Interiors are inspired by the simplicity and clean lines of Scandinavian design, while also conveying a subtly unique style, creating a home with distinction
- Two thoughtfully curated colour palettes, Freya and Finn, are yours to choose from
- European Hardwood-style laminate flooring extends throughout living, dining, and kitchen areas
- Luxe wool-blend carpeting throughout upper floors and bedrooms is soft underfoot
- Roller blinds on windows smoothly achieve privacy
- Full-size laundry rooms with counters and sinks for added convenience (select homes)
- Family-size, front-loading LG Ultra Capacity SteamWasherTM and Ultra Capacity Electric SteamDryerTM
- In-home storage for invaluable organization

## ARTISTICALLY-CRAFTED KITCHENS

- Contemporary flat-panel, with wood-style lower cabinets and white upper cabinets with integrated handle feature
- Polished stone Absolute White quartz countertops pair with Pietra porcelain tile backsplash (polished marble backsplash in Grey Pietra available as an upgrade)
- Expansive multi-functional kitchen island for working, eating, and entertaining
- Large backsplash window behind sink (select homes) invites additional natural light into the kitchen
- Double-bowl, under-mount stainless steel sink paired with a pull-down, flat black Kohler faucet
- Premium appliance collection includes:
  - Powerful 30" Bertazzoni gas range, with four burners, including a dual-ring power burner
  - Integrated 36" Fisher & Paykel French door refrigerator with bottom freezer drawer and ActiveSmartTM technology
  - Stainless steel hood fan equivalent to 450 CFM power
  - 24" Integrated Bloomberg dishwasher with silent operation and 5 wash cycles
  - Under-counter Panasonic microwave (select homes)

#### TRANSCENDENT BATHROOMS

- Enduring polished stone, quartz countertops in White Attica (main bath counters) and Georgia Bluffs (ensuite counters)
- European hexagon tile flooring in ensuites and main baths creates a geometric pattern unique to individual homes
- Sleek chrome faucets that deviate from the ordinary
- Comfort-height toilets
- Contemporary, square rain showerhead in chrome with corresponding hand-shower

- Master ensuite features:
  - Generous vanity with double basins offer abundant surface space and storage (select homes)
  - Walk-in glass-enclosed shower and separate bathtub (select homes)
  - 2" x 2" Carrara marble matte finish porcelain tile forms the shower base
  - Lustrous chrome fixtures

#### FEELS-LIKE-HOME AMENITIES

- Shared outdoor spaces are comprised of beautiful landscaping throughout connecting pathways and a central courtyard with gardens, seating, and a natural wooden play structure crafted from an existing tree
- Bicycle storage spaces, tune-up and wash station
- Secure gated underground visitor parking, with EV charging stations either readily available or roughed-in for future use
- HRV heat recovery ventilation

#### **ENDURING QUALITY**

- Sustainably built to LEED Gold V4 standards creating a healthy and highly-efficient home
- Comprehensive WBI Home Warranty
  - Two years for materials
  - $\hfill\Box$  Five years for building envelope
  - Ten years for structural defects
- Home security system-ready
- Hard-wired smoke/carbon monoxide detectors
- Fire sprinkler system
- Rainwater collection and storage system for irrigation

