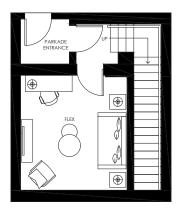
#### Garden Townhome A1

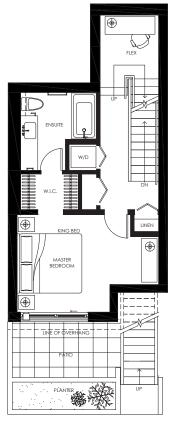
2 Bedroom, 2 Bath + 2 Flex

Indoor Living: 1,273 - 1,334 sq.ft. Outdoor Living: 241 - 248 sq.ft.

Total Living: 1,514 - 1,582 sq.ft.

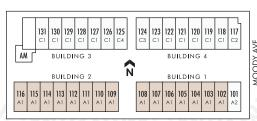








LEVEL 1 LEVEL 2 LEVEL 3



GARDEN LEVEL

E 2ND STREET

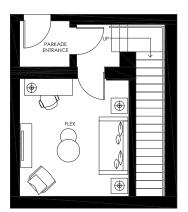
\*Corner plan windows may vary. Unit 106 & 114 do not have 2nd flex space. Please see sales team for details.

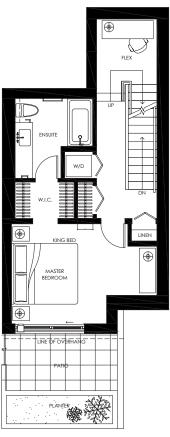
# Garden Townhome A2

2 Bedroom, 2 Bath + 2 Flex

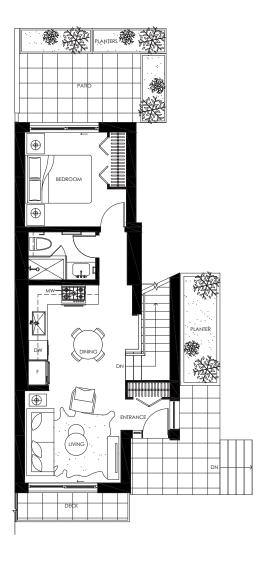
Indoor Living: 1,334 sq.ft. Outdoor Living: 343 sq.ft.

Total Living: 1,677 sq.ft.

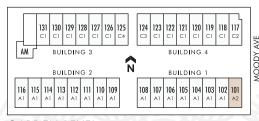








LEVEL 1 LEVEL 2 LEVEL 3



GARDEN LEVEL

E 2ND STREET

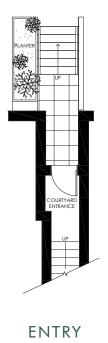
# Townhome B1

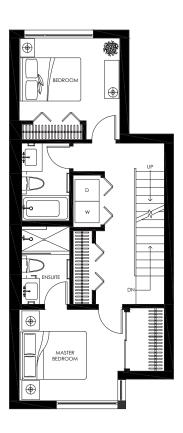
#### 2 Bedroom, 2 1/2 Bath

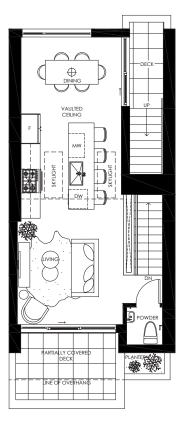
Indoor Living: 1,096 - 1,130 sq.ft. Outdoor Living: 335 - 339 sq.ft.

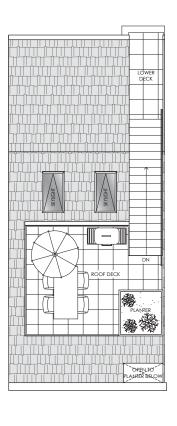
Total Living: 1,431 - 1,469 sq.ft.











LEVEL 1

LEVEL 2

**ROOF TOP** 



TOWNHOME LEVEL

E 2ND STREET

\*Corner plan windows may vary - please see sales team for detail

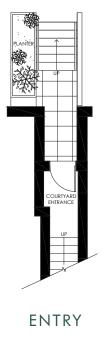
# Townhome B2

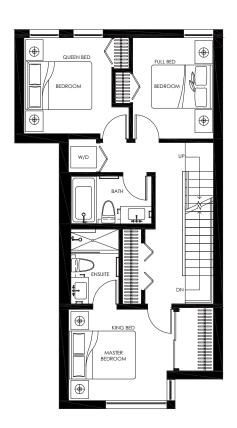
3 Bedroom, 2 1/2 Bath

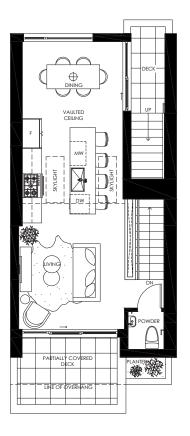
Indoor Living: 1,202 - 1,228 sq.ft. Outdoor Living: 335 - 358 sq.ft.

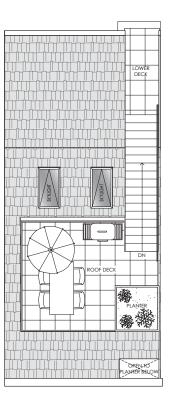
Total Living: 1,537 - 1,586 sq.ft.











LEVEL 1

LEVEL 2

**ROOF TOP** 



TOWNHOME LEVEL

E 2ND STREET

\*Corner plan windows may vary - please see sales feam for defails

# Townhome B4

3 Bedroom, 2 1/2 Bath

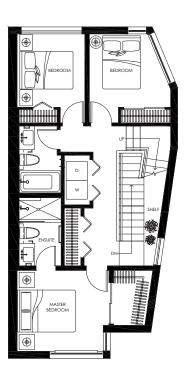
Indoor Living: 1,280 sq.ft. Outdoor Living: 421 sq.ft.

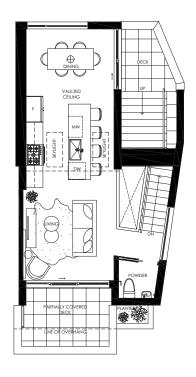
Total Living: 1,701 sq.ft.

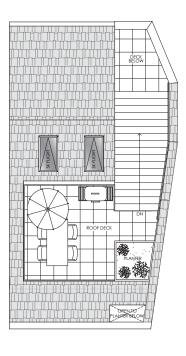




**ENTRY** 







LEVEL 1

LEVEL 2

**ROOF TOP** 



TOWNHOME LEVEL

E 2ND STREET

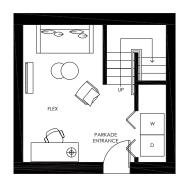
# Garden Home C1

1 Bedroom, 1 Bath + Flex

Indoor Living: 737- 1,007 sq.ft. Outdoor Living: 281 sq.ft.

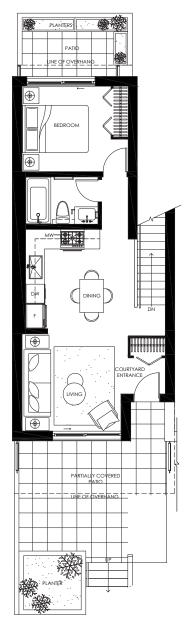
Total Living: 938 - 1,288 sq.ft.



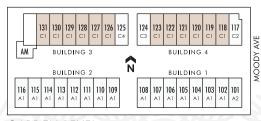


\*Flex space varies per plan. Please see sales team for details.

LEVEL 1



LEVEL 2



GARDEN LEVEL

E 2ND STREET

# Garden Home C2

1 Bedroom, 1 Bath + Flex

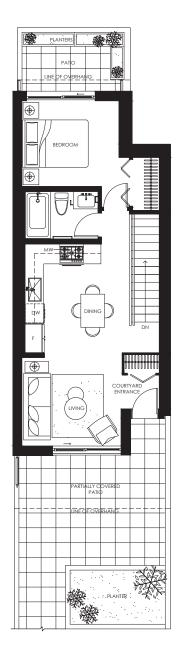
Indoor Living: 854 sq.ft. Outdoor Living: 281 sq.ft.

Total Living: 1,135 sq.ft.

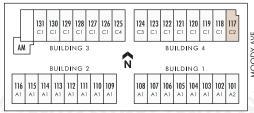


LEVEL 1





LEVEL 2



GARDEN LEVEL

E 2ND STREET

# Garden Home C3

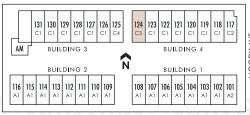
#### 1 Bedroom, 1 Bath

Indoor Living: 568 sq.ft. Outdoor Living: 287 sq.ft.

Total Living: 855 sq.ft.







GARDEN LEVEL

E 2ND STREET

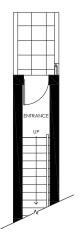
# Townhome D1

2 Bedroom, 2 1/2 Bath

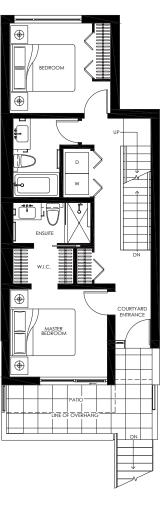
Indoor Living: 1,134 - 1,165 sq.ft. Outdoor Living: 462 - 465 sq.ft.

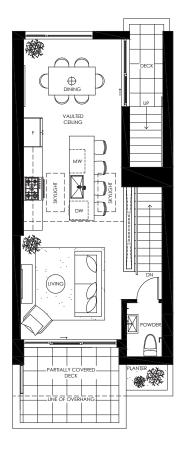
Total Living: 1,156 - 1,630 sq.ft.

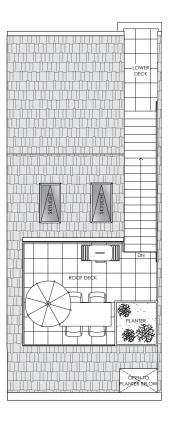




**ENTRY** 



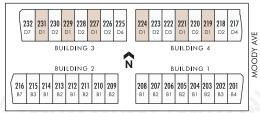




LEVEL 1

LEVEL 2

**ROOF TOP** 



TOWNHOME LEVEL

E 2ND STREET

\*Corner plan windows may vary - please see sales team for details.

# Townhome D2

3 Bedroom, 2 1/2 Bath

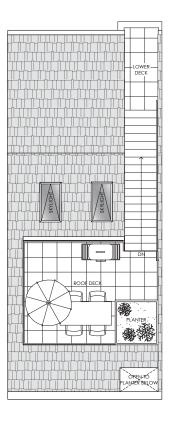
Indoor Living: 1,226 sq.ft. Outdoor Living: 462 sq.ft.

Total Living: 1,688 sq.ft.

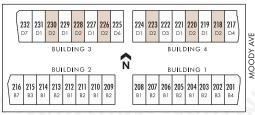








LEVEL 1 LEVEL 2 ROOF TOP



TOWNHOME LEVEL

E 2ND STREET

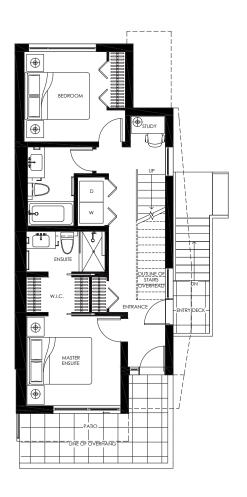
# Townhome D4

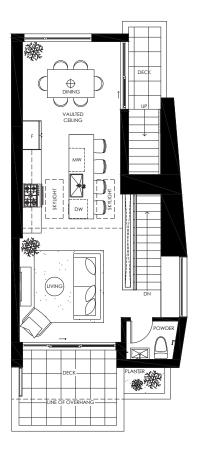
2 Bedroom, 2 1/2 Bath

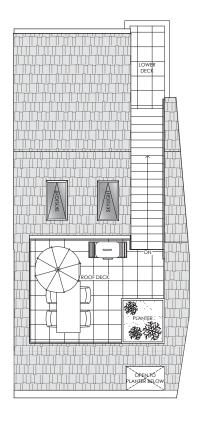
Indoor Living: 1,142 sq.ft. Outdoor Living: 493 sq.ft.

Total Living: 1,635 sq.ft.









LEVEL 1 LEVEL 2 ROOF TOP



TOWNHOME LEVEL

E 2ND STREET